

MICROWAVE HIGHBAY SENSOR

PNP-SENSOR

HIGHLIGHTS

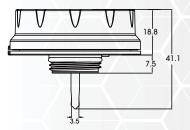
Microwave sensor head, 12VDC powered with remote control.

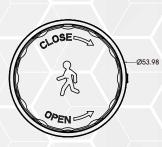
- Bi-level dimming, daylight threshold and dusk/dawn function
- With Audio Jack, suitable for UFO highbay application
- Highest mounting height is 12m
- Able to differentiate artificial light brightness from natural light after installed inside the fixture, and automatically turn off light when ambient brightness exceeds preset lux level
- Suitable for indoor application, half/completely outdoor environment conditions might be captured as moving signals to trigger the sensor

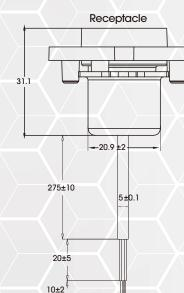


Ø43.6 Ø30.9

DIMENSIONS



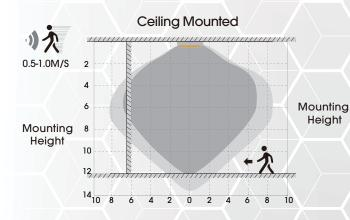


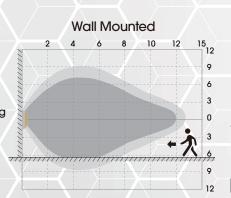






DETECTION COVERAGE





This figure indicates the maximum distance at the highest mounting height with 100% sensitivity.

Well Detected Area Possibly Detected Area









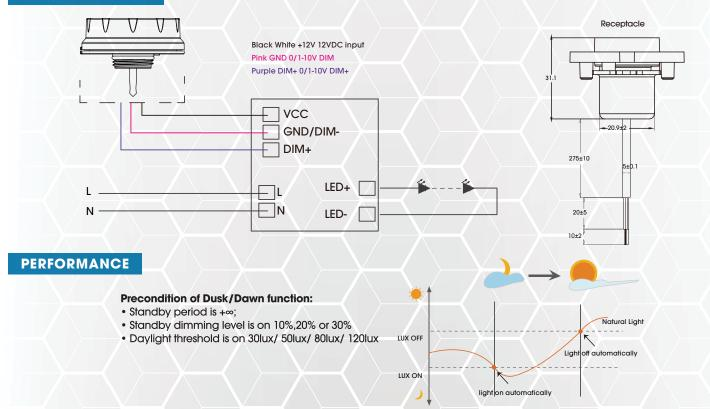
MICROWAVE HIGHBAY SENSOR

PNP-SENSOR

SPECIFICATIONS

Model	PNP-SENSOR		
Frequency	5.8GHz±75MHz		
Microwave Power	<0.3mW		
Installation Height	12m/39ft Max.		
Detection Distance	≥3m/9ft		
Warranty	5 years		
Detection Area	25%/50%/75%/100%		
Holdtime	5s/30s/1min/3min/5min/10min/20min/30min		
Daylight Threshold	Disable/ 2lux/ 10lux/ 30lux/ 50lux/ 80lux/ 120lux		
Standby Dimming Level	10%/20%/30%/50%		
Standby Period	0s/10s/30s/1min/5min/10min/30min/60min+∞		
Input Range	12VDC		
Voltage Range	10-15VDC		
Current	≥30mA		
Connection	12VDC input/ Black&White wire; DIM+/ Purple wire; DIM-/ Pink wire		
Operating Temperature -20°C~+60°C			

WIRING DIAGRAM















MICROWAVE HIGHBAY SENSOR

PNP-SENSOR

PERFORMANCE

With Dusk/Dawn function



With insufficient ambient brightness, sensor turns on light and keeps it at standby dimming level even if there is no motion or



When sensor detects motion or presence it will bring the light level up to 100%.



After motion is no longer detected, fixture remains at 100% for hold time.



After pre-set hold time period it will dim light to standby dimming level again and always keep it.



With sufficient ambient brightness, sensor will turn OFF light automatically.

With daylight disabled



Sensor turns ON light when motion is detected.



Sensor keeps for a hold time period after motion leaves.t



Sensor dims light to standby dimming level after hold time if there is still no motion.



Sensor turns OFF light after standby period.

With daylight disabled



With sufficient daylight, the sensor keeps light OFF even motion gets detected



With insufficient daylight, the sensor turns light ON when motion gets detected.t



After there's no motion detected. the sensor keeps light ON 100% for holdtime.



After holdtime, sensor dims light to standby dimming level for standby period. if the standby period has been set as Os, sensor turns light OFF automatically after holdtime.



The sensor turns OFF light automatically after the standby period when there's no motion detected

Reference	QTY.	Remarks	Project:
			Location:
			Architect:
			Engineer:
			Contractor:
			Submitted by:
			Date:

ORTECH reserves the right to modify at any time, without notice, any or all of our product's features, designs, components and specifications to meet market changes.

